

Derby

Learning Disability

Needs Assessment:

Easy Read


March 2013

Full report by Katie Marvin

NHS

Full Report asked for by Shirley Devine: **NHS Derbyshire County**

PUBLIC

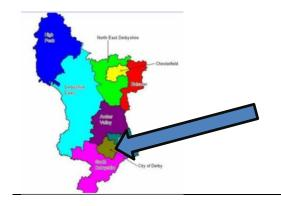




Dedicated to the memory of Julie Valance.

Member of the Derbyshire Learning Disability County Partnership Board and Good Health Group.

Sadly missed.



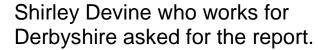
This report is about Derby City.

_2





It tells us facts and numbers about people with learning disabilities.



Katie Marvin who works for the East Midlands wrote it.



Katie used computer numbers from Doctors, Hospitals and Social Services.

Katie couldn't always get the numbers she needed.

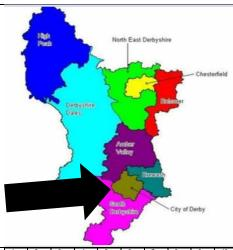
All the services use computers. Not all the computers have been told that someone has a learning disability.


Katie got information from the Government and other reports.

Katie checked if Derby and Derbyshire were like the rest of England.



Here are some facts about Derby





March 2011, around 1 in every 200 adults had a learning disability.

0.5% of people who live in Derby have a learning disability.

This is about the same as other places in England.

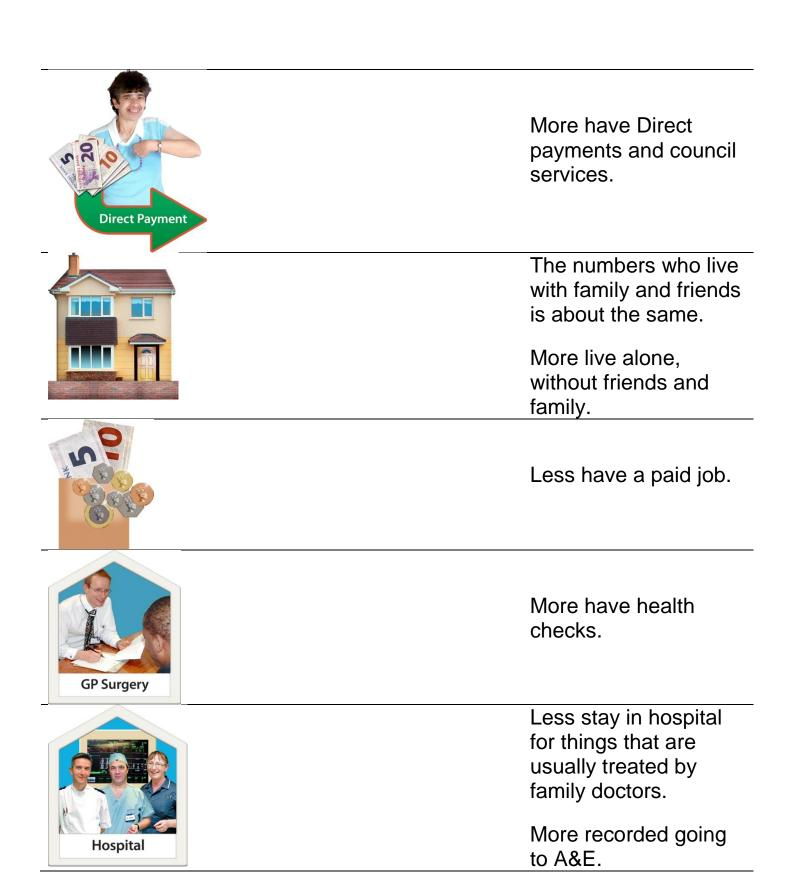
Derby Doctors know 1,161 people. Derby Social Services know 720 people.

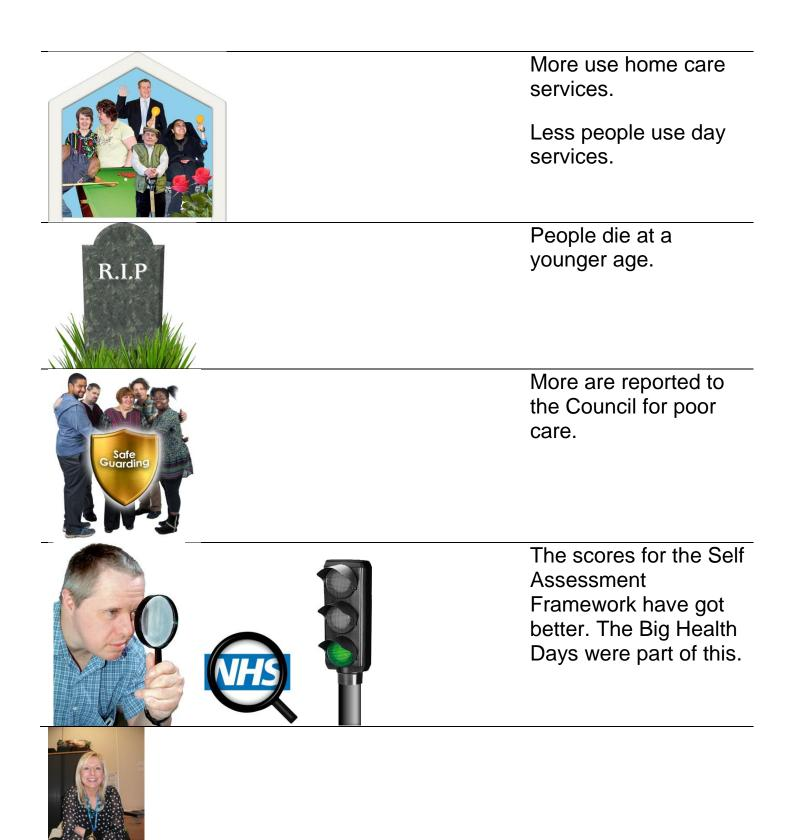




Derby has more Black and Minority Ethnic people.

Derby has lots of Asian people.





Easy read by Jackie Fleeman

Photographs from Photosymbols www.photosymbols.com