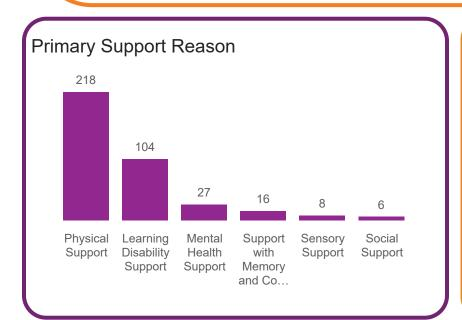
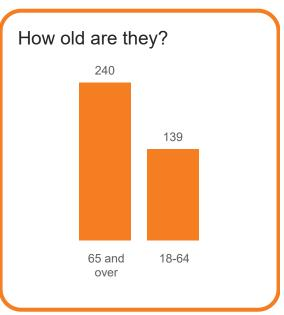
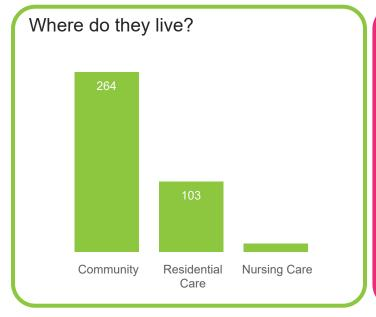
Adult Social Care users in Derbyshire 2022

This infographic gives a summary of the ASCS survey carried out by all councils with social services responsibilities, focussing on the results for Derbyshire. It is for social care clients and staff.

- There are 9,027 people receiving social services care or support in Derbyshire, which is about 14 in every 1,000 adults in Derbyshire (Census 2021 for Derbyshire 635,657)
- In 2022 a random sample of 1265 people receiving services were sent a survey, and 398 completed it (31.5%)







What's their Quality of Life like?

18.7 in Derbyshire (19.4 last year)

18.8 in East Midlands (19.1 last year)

18.9 in England (19.1 last year)

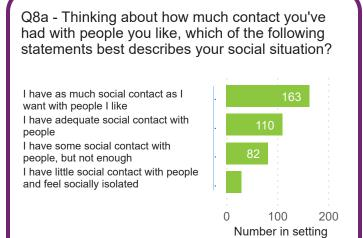
Quality of Life is a score out of a maximum of 24

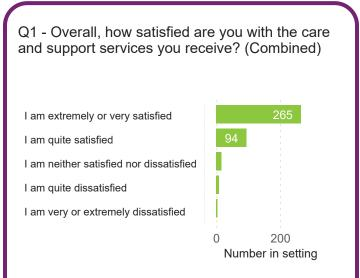
(Figures may not all add up to 398 as not all questions were answered by all respondents)

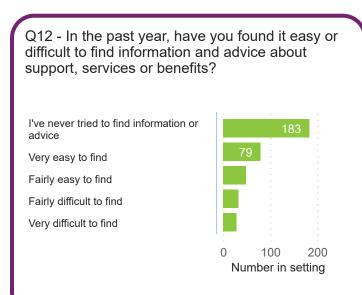


Adult Social Care users in Derbyshire 2022

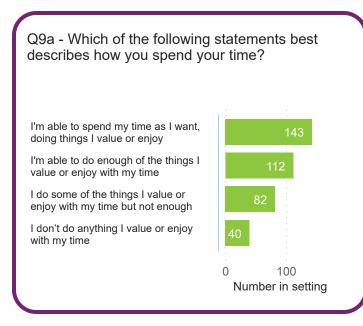
This infographic gives a summary of the ASCS survey carried out by all councils with social services responsibilities, focussing on the results for Derbyshire. It is for social care clients and staff.

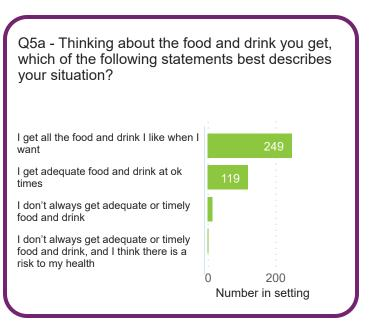












(Figures may not all add up to 398 as not all questions were answered by all respondents)

